


STATE ACTIVITY REPORT



Table of Contents

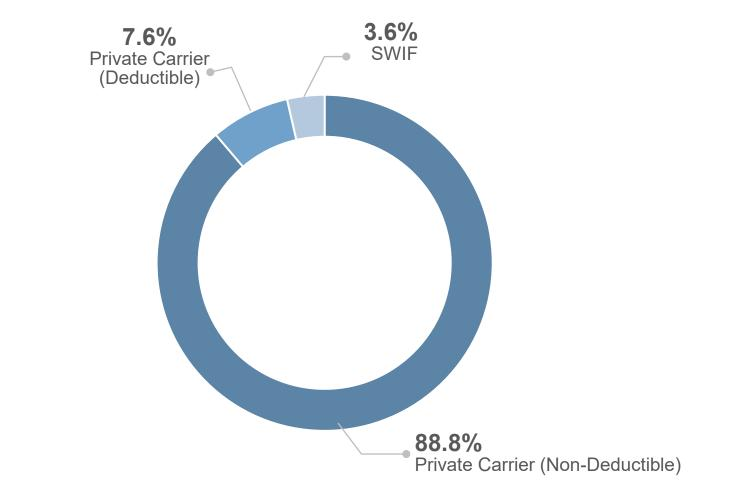




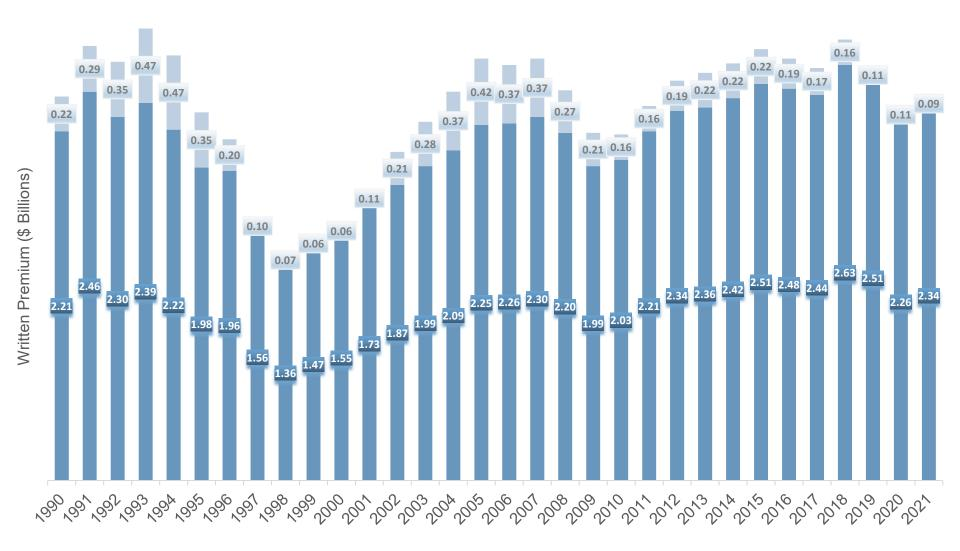


Pennsylvania Market Share

Pennsylvania employers are required to secure their liability through private insurance, a state fund, self-insurance, or self-insured groups. The State Workers' Insurance Fund (SWIF) operates as an enterprise fund within the Department of Labor & Industry that guarantees workers insurance coverage to many Pennsylvania companies. The PCRB collects data from all private insurance carriers that write workers compensation business in Pennsylvania, including SWIF.



Workers Compensation Premium



Private Carrier SWIF

Top 20 Carrier Groups

These twenty carrier groups wrote more than 74% of the insured market premium in PA in 2021.

Carrier	(i) Direct Written	Market	© % Change
Group	Premium	Share	from 2020
ZURICH	151,849,000	6.5%	-0.7%
TRAVELERS	146,413,000	6.2%	0.0%
ERIE	138,423,000	5.9%	-0.4%
ENCOVA	116,289,000	5.0%	-0.2%
HARTFORD	108,324,000	4.6%	0.4%
AMTRUST	107,063,000	4.6%	0.7%
EASTERN ALLIANCE	105,525,000	4.5%	-0.3%
STATE WORKERS INS FUND	93,741,000	4.0%	-0.5%
UPMC	92,716,000	4.0%	-0.3%
LACKAWANNA	88,413,000	3.8%	3.8%
CHUBB INA	80,375,000	3.4%	-0.4%
LIBERTY MUTUAL	76,926,000	3.3%	-0.1%
BERKSHIRE HATHAWAY	72,427,000	3.1%	-0.4%
PMA + OLD REPUBLIC	71,663,000	3.1%	0.2%
AIG	68,236,000	2.9%	0.3%
W R BERKLEY	68,095,000	2.9%	0.4%
SELECTIVE	49,259,000	2.1%	0.2%
PENN NATIONAL	40,993,000	1.8%	-0.2%
CNA	38,003,000	1.6%	0.1%
DONEGAL	35,234,000	1.5%	0.1%

Source: PA Loss Cost Filing – Annual Statements

Although 73% of risks are in the lowest premium range, 62% of the standard premium is in the highest premium range.

G

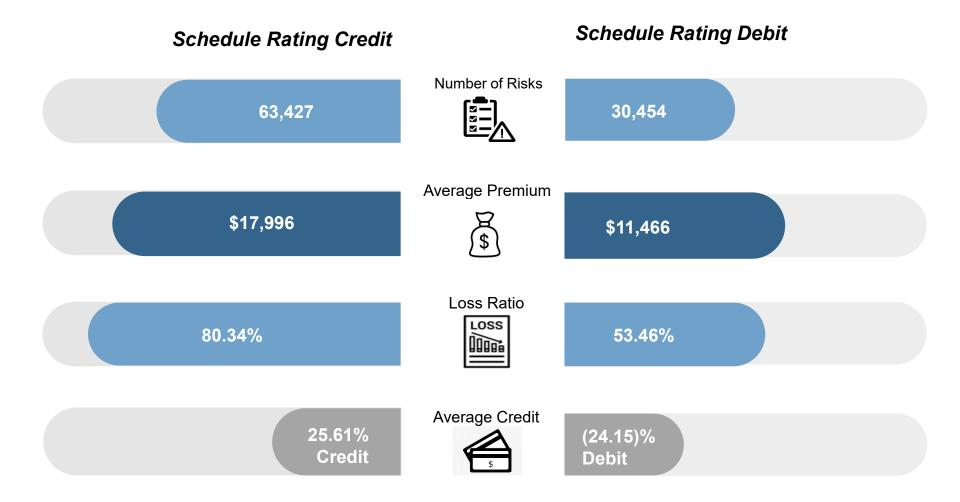
Number of Risks	Premium Range	\$ Standard Premium (000)
182,270	\$0-2,499	\$102,533
23,458	\$2,500-4,999	\$81,539
10,694	\$5,000-7,499	\$62,921
6,413	\$7,500-9,999	\$54,010
7,766	\$10,000-14,999	\$92,331
7,154	\$15,000-24,999	\$134,899
6,372	\$25,000-49,999	\$219,201
3,606	\$50,000-99,999	\$248,654
2,279	\$100,000-249,999	\$340,760
1,259	\$250,000 & above	\$940,979

Premium Adjustment Programs Results

	Credits	No Premium Adjustment	Debits/Surcharges
Schedule Rating	25% receive average credit of 25.6%	63% do not receive a credit or debit	12% receive average debit of -24.2%
PA Certified Safety Credit Program	3% of eligible risks receive average credit of 5.0%	97% of eligible risks do not participate	Not Applicable
PCCPAP	7% of eligible risks receive average credit of 15.5%	93% of eligible risks do not participate	Not Applicable
Merit Rating Program	97.8% of qualified risks receive a 5.0% credit	2% of qualified risks do not receive a credit or debit	0.2% of qualified risks receive a 5% surcharge

Risks with Schedule Rating Credits

The loss and/or expense components of an insured risk's premium may, at the option of the underwriting carrier, be adjusted in accordance with provisions of this plan to reflect defined characteristics of the risk which, in the sole judgment of the underwriting carrier, are not adequately reflected in prior experience of the insured risk.



Claim Counts and Losses by Classification

Class Code and Description	Indemnity Claim Count	\$ Total Incurred Loss	\$ Average Incurred Loss
811: Trucking N.O.C.	1,082	76,497,592	70,700
808: Parcel Delivery Company	853	43,628,839	51,148
928: Retail Store, N.O.C.	834	29,885,891	35,834
965: College or School, N.O.C.	799	27,074,872	33,886
924: Wholesale Store, N.O.C.	749	39,448,081	52,668
917: Grocery Store	716	25,512,932	35,633
953: Office	657	24,457,417	37,226
975: Restaurant, N.O.C.	512	15,218,162	29,723
971: Automobile Dealer	493	29,040,782	58,906
960: Nursing and Convalescent Home	467	22,738,305	48,690
All Other:	20,589	1,117,324,936	54,268

These are the top 10 classes by number of lost time claims. These classes represent 26% of claims and 23% of losses.

Top 10 Classes by Payroll

The Top 10 Class Codes are unchanged from last year. They represent 58% of the total payroll.

The Top TU Class Codes are unchanged from	nasi year. They re	epresent 56% of the	iolaí payroll.	
			College or	School,
	Salesperson - C	Dutside,	N.O.	C.,
	19,479,448		13,294,42	28.697
		Engineering		
		Consulting	Insurance	Law
		Firm,	Company,	Firm,
		6,528,644,420	5,449,471	
			5,445,471	3,983,
	Physician or			Automob
	Dentist,	Bank,	Hospitals,	Dealer,
Office, 70,997,015,291	10,812,389			3,755,10
omee, 10,337,013,231	10,012,505	5,500,540,515	5,540,005	5,155,10

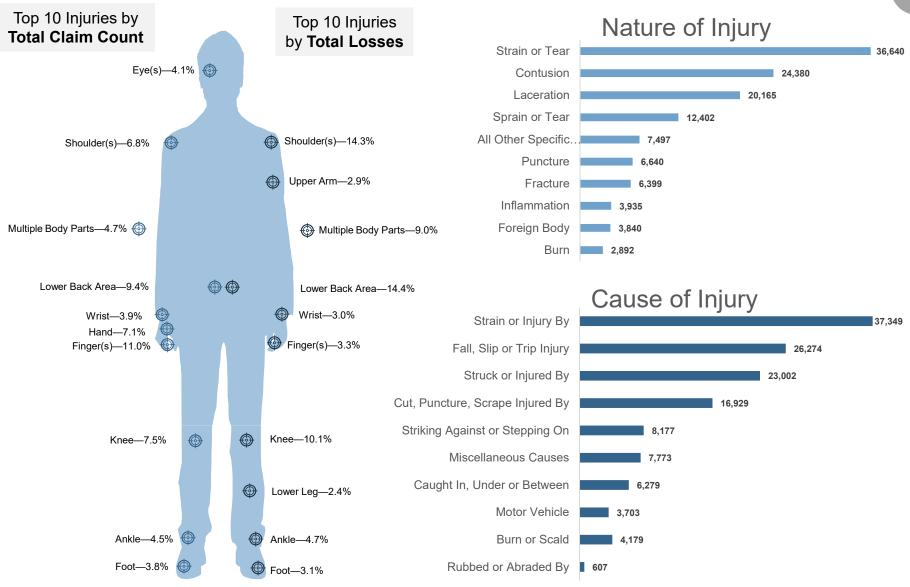
Top 10 Classes by Premium

Trucking remains the class with the highest premium.

11

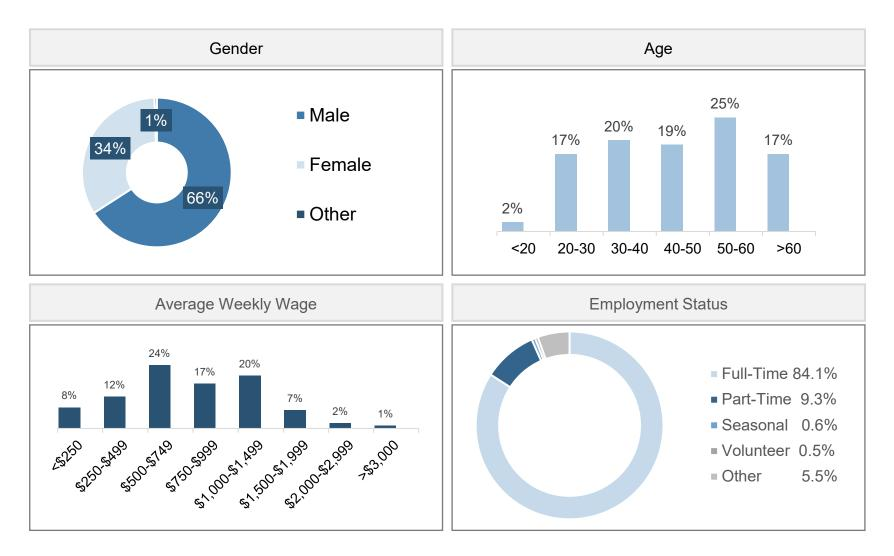
Trucking N.O.C., 104,024,258Office, 60,749,883Retail Store, N.O.C., 45,116,293Commercial Buildings, 40,860,757Trucking N.O.C., 104,024,258Office, 60,749,883Carpentry - Commercial, 39,908,578Home Care Services, 63,725,228College or School, N.O.C., 49,678,497Wholesale Store, N.O.C., 39,992,790Carpentry - Residential, 37,547,559				
Trucking N.O.C., 104,024,258 Office, 60,749,883 College or School, Wholesale Store,				
Trucking N.O.C., 104,024,258 Office, 60,749,883 College or School, Wholesale Store,				
Trucking N.O.C., 104,024,258 Office, 60,749,883 College or School, Wholesale Store,				
Trucking N.O.C., 104,024,258 Office, 60,749,883 College or School, Wholesale Store,				
Trucking N.O.C., 104,024,258 Office, 60,749,883 College or School, Wholesale Store,				
Trucking N.O.C., 104,024,258 Office, 60,749,883 College or School, Wholesale Store,				
Trucking N.O.C., 104,024,258 Office, 60,749,883 College or School, Wholesale Store,				
Trucking N.O.C., 104,024,258 Office, 60,749,883 College or School, Wholesale Store,				
Trucking N.O.C., 104,024,258 Office, 60,749,883 College or School, Wholesale Store,				
Trucking N.O.C., 104,024,258 Office, 60,749,883 College or School, Wholesale Store,				
Trucking N.O.C., 104,024,258 Office, 60,749,883 College or School, Wholesale Store,				
Trucking N.O.C., 104,024,258 Office, 60,749,883 College or School, Wholesale Store,				
Trucking N.O.C., 104,024,258 Office, 60,749,883 College or School, Wholesale Store,				
Trucking N.O.C., 104,024,258 Office, 60,749,883 College or School, Wholesale Store,			Retail Store, N.O.C.,	Commercial
Office, 60,749,883 Carpentry - Commercial, 39,908,578 Trucking N.O.C., 104,024,258 Salesperson - Outside, 40,163,964 Carpentry - Commercial, 39,908,578 College or School, Wholesale Store, Carpentry - Residential, 2000				
Office, 60,749,883 Carpentry - Commercial, 39,908,578 Trucking N.O.C., 104,024,258 Salesperson - Outside, 40,163,964 Carpentry - Commercial, 39,908,578 College or School, Wholesale Store, Carpentry - Residential, 2000			45.116.293	Buildinas. 40.860.757
Trucking N.O.C., 104,024,258 Salesperson - Outside, 40,163,964 Carpentry - Commercial, 39,908,578 College or School, Wholesale Store, Carpentry - Residential,			,	
Trucking N.O.C., 104,024,258 Salesperson - Outside, 40,163,964 Carpentry - Commercial, 39,908,578 College or School, Wholesale Store, Carpentry - Residential,				
Trucking N.O.C., 104,024,258 Salesperson - Outside, 40,163,964 Carpentry - Commercial, 39,908,578 College or School, Wholesale Store, Carpentry - Residential,				
Trucking N.O.C., 104,024,258 Salesperson - Outside, 40,163,964 Carpentry - Commercial, 39,908,578 College or School, Wholesale Store, Carpentry - Residential,				
Trucking N.O.C., 104,024,258 Salesperson - Outside, 40,163,964 Carpentry - Commercial, 39,908,578 College or School, Wholesale Store, Carpentry - Residential,				
Trucking N.O.C., 104,024,258 Salesperson - Outside, 40,163,964 Carpentry - Commercial, 39,908,578 College or School, Wholesale Store, Carpentry - Residential,				
Trucking N.O.C., 104,024,258 Salesperson - Outside, 40,163,964 Carpentry - Commercial, 39,908,578 College or School, Wholesale Store, Carpentry - Residential,				
Trucking N.O.C., 104,024,258 Salesperson - Outside, 40,163,964 Carpentry - Commercial, 39,908,578 College or School, Wholesale Store, Carpentry - Residential,				
Trucking N.O.C., 104,024,258 Salesperson - Outside, 40,163,964 Carpentry - Commercial, 39,908,578 College or School, Wholesale Store, Carpentry - Residential,		Office 60 7/9 883		
Irucking N.O.C., 104,024,238 Salesperson - Outside, 40,163,964 Commercial, 39,908,578 College or School, Wholesale Store, Carpentry - Residential,		Office, 00,749,005		
Irucking N.O.C., 104,024,238 Salesperson - Outside, 40,163,964 Commercial, 39,908,578 College or School, Wholesale Store, Carpentry - Residential,				
Irucking N.O.C., 104,024,238 Salesperson - Outside, 40,163,964 Commercial, 39,908,578 College or School, Wholesale Store, Carpentry - Residential,	True data a NI O C 104 024 200			Carpentry -
40,163,964 39,908,578 College or School, Wholesale Store,	Trucking N.O.C., 104,024,258		Salesperson - Outside	
College or School, Wholesale Store, Carpentry - Residential,	-		Salesperson - Outside,	Commercial,
College or School, Wholesale Store, Carpentry - Residential,			40 163 964	
College or School, Wholesale Store, Residential,			40,105,504	39,908,578
College or School, Wholesale Store, Residential,				
College or School, Wholesale Store, Residential,				
College or School, Wholesale Store, Residential,				
College or School, Wholesale Store, Residential,				
College or School, Wholesale Store, Residential,				
College or School, Wholesale Store, Residential,				
College or School, Wholesale Store, Residential,				
College or School, Wholesale Store, Residential,				
College or School, Wholesale Store, Residential,				
College or School, Wholesale Store, Residential,				Carpentry -
		College or School	Wholesale Store	Residential
Home Care Services, 63,725,228 N.O.C., 49,678,497 N.O.C., 39,992,790 37,547,559				
	Home Care Services 63 725 228	NOC 49678497	NOC 39 992 790	37 547 559
				511511555

Injury Description Distribution



Characteristics of Injured Workers

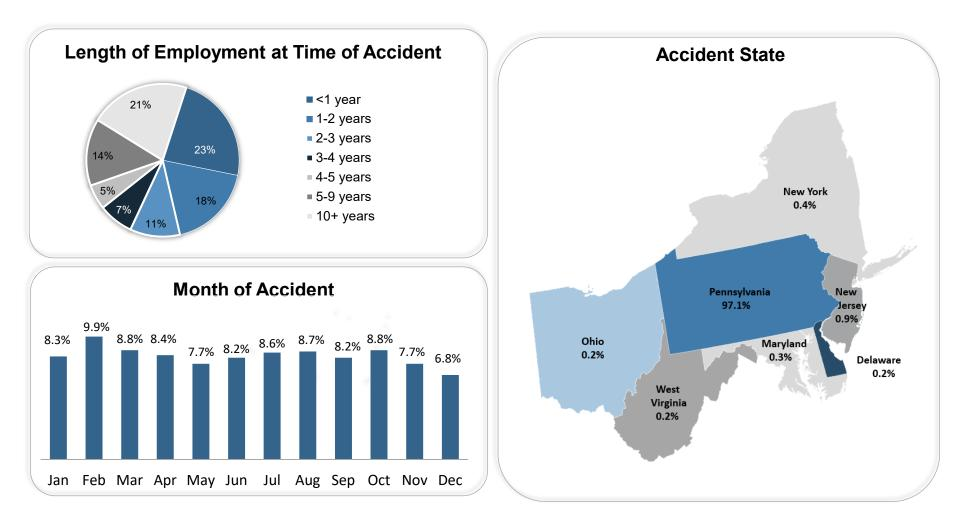
Accidents occurring in 2021 under PA jurisdiction.



Source: PA Indemnity Data Call - Accident Year 2021

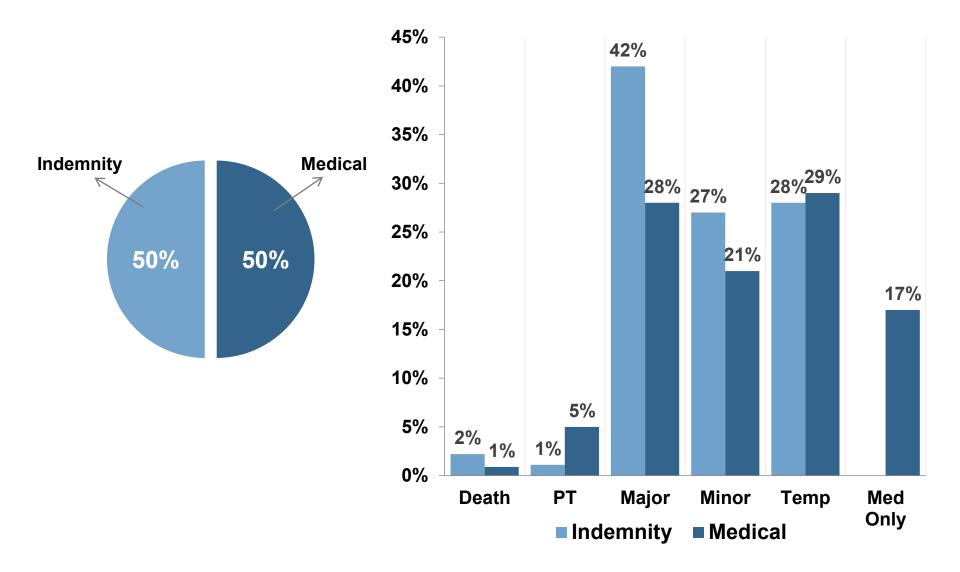
Characteristics of Accidents

Accidents occurring in 2021 under PA jurisdiction.



Source: PA Indemnity Data Call - Accident Year 2021

Indemnity and Medical Splits

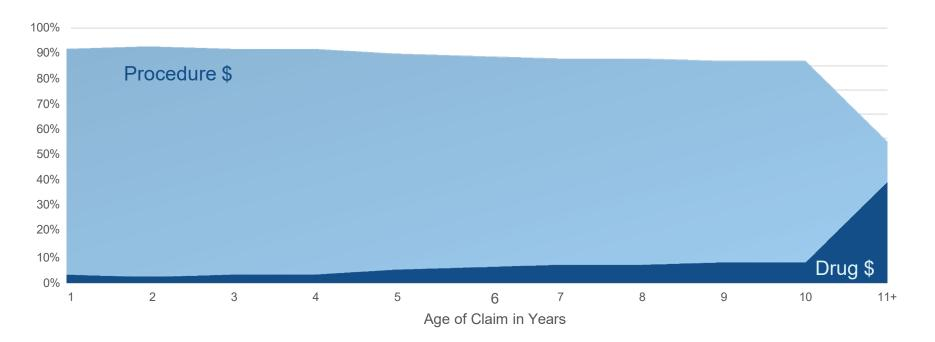


Source: PA Loss Cost Filing – Unit Data Policy Year 2019

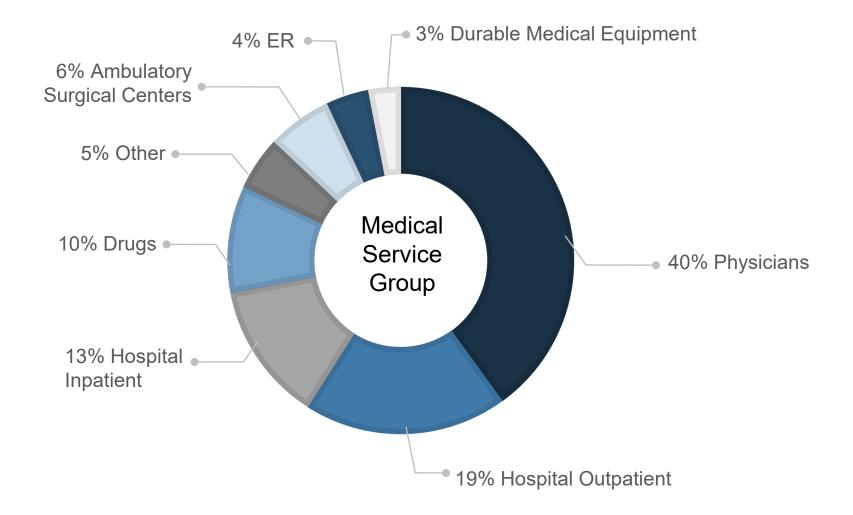
15

Medical treatment is a primary driver of rising medical costs. Using our Medical Data Call (MDC) data, we observe that, overall, the bulk of medical dollars are attributable to medical procedures. As the claim ages, prescription drug costs increase more rapidly as a share of medical costs. Medical expenses are not included in the MDC.

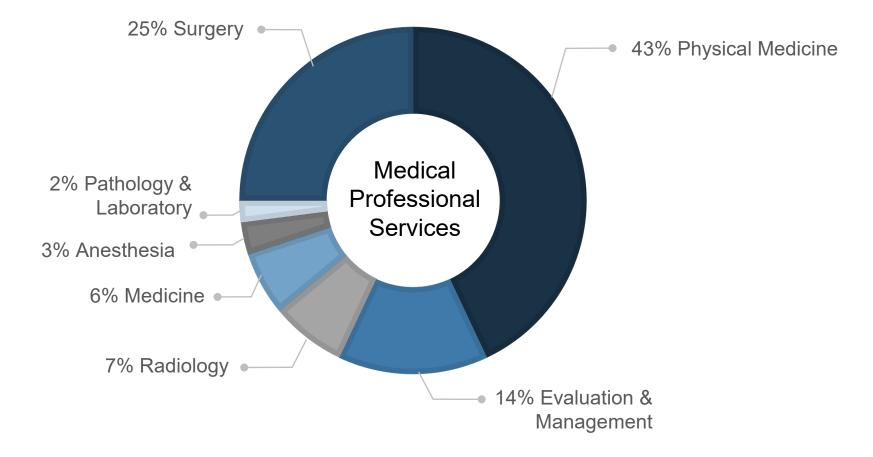
90% of medical dollars are attributed to medical procedures while 10% are due to drug costs.



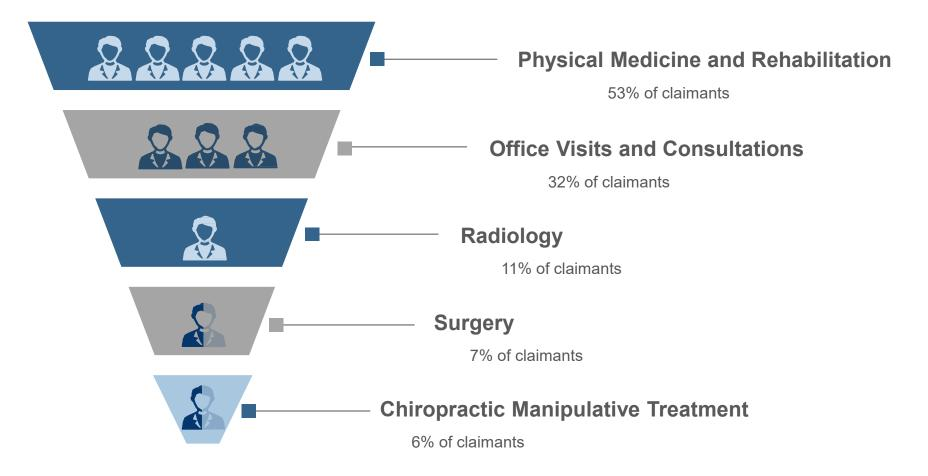
Medical Services Breakdown



Medical Services Breakdown (Continued)



Medical Visits Per Claim



Based on 1,144,226 professional visits and 112,482 claims

*When examining the number of actual visits to a health care provider, workers compensation claimants appear

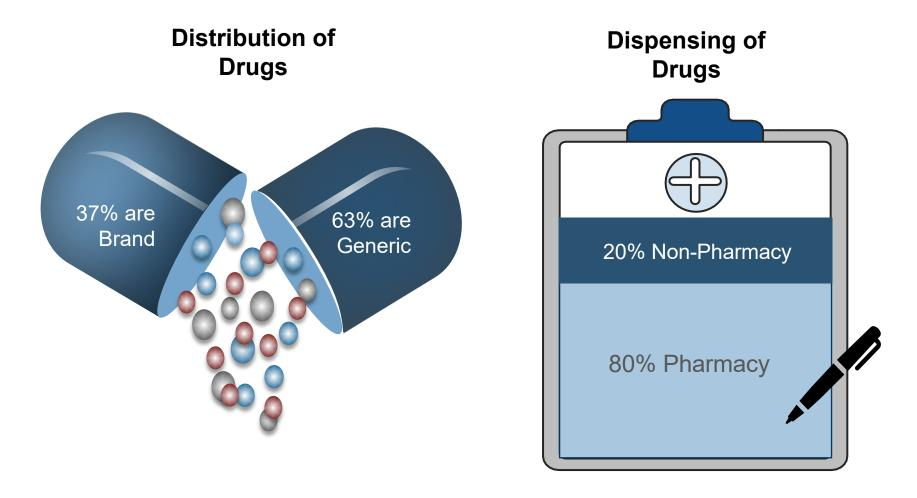
to visit physical medicine and rehabilitation providers more frequently than any other health care provider.

Source: PA Medical Data Call Service Year 2021

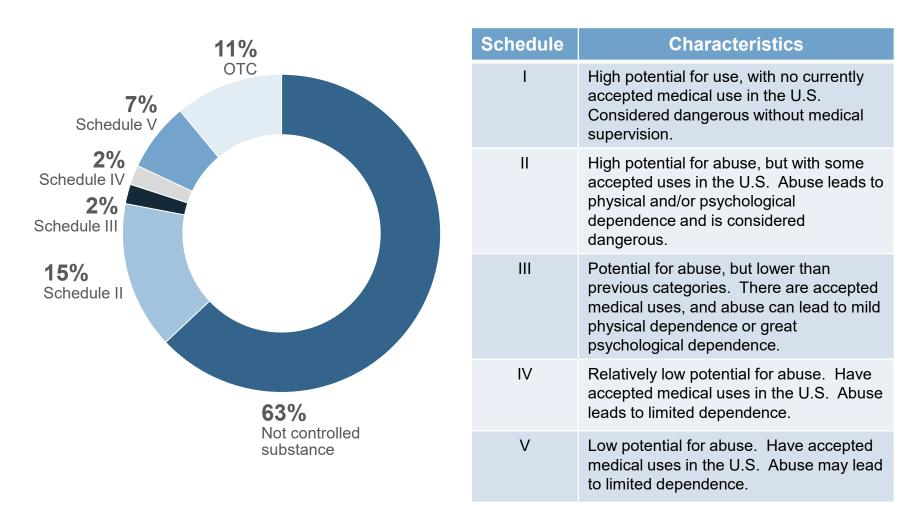
18

Prescription Drug Dispensing

Based on total amount paid, along with their ranks for earlier service years.

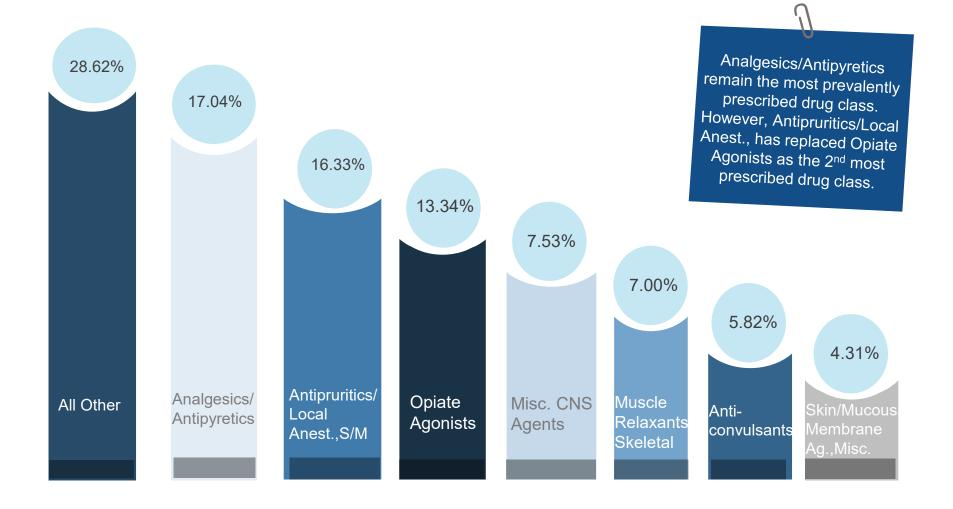


The volume of drugs prescribed to workers compensation claimants continues to grow. This is a distribution of these prescription drugs organized by the **Controlled Substance Act Schedule**, which is based on potential of abuse.



20

Prescription Drugs



Source: PA Medical Data Call Service Year 2021

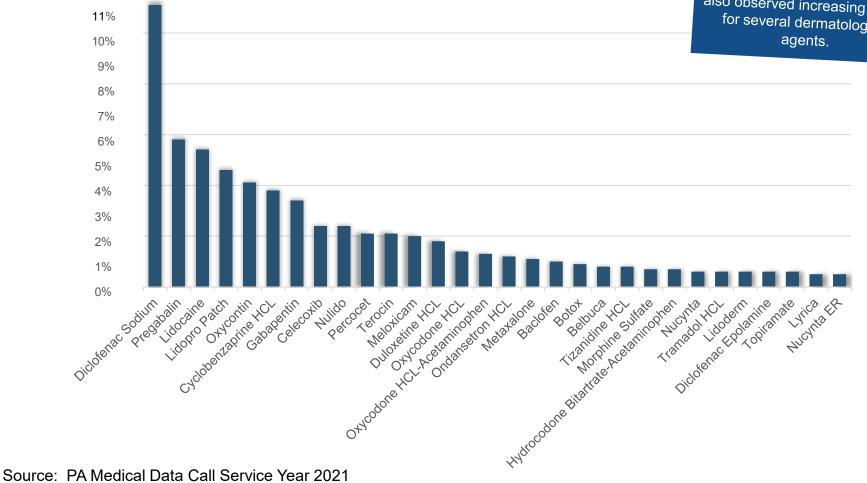
Prescribing Patterns

12%

Paid Share Service Year 2021

Based on total amount paid, along with their ranks for earlier service years.

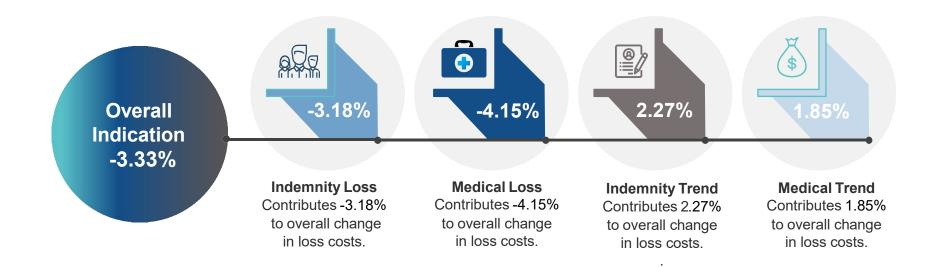
Diclofenac Sodium represents both oral/NSAID (71%) and topical (29%) versions of this top drug. Lyrica went off patent in June 2019, which caused the increasing trend in its generic version, Pregabalin. We have also observed increasing trends for several dermatological agents.



Drug Name	Rank By Service Year				
	2021	2020	2019	2018	2017
Diclofenac Sodium	1	1	2	5	2
Pregabalin	2	2	n/a	n/a	n/a
Lidocaine	3	3	3	3	5
Lidopro Patch	4	15	14	14	13
Oxycontin	5	4	1	2	3
Cyclobenzaprine HCL	6	6	13	13	14
Gabapentin	7	5	5	4	1
Celecoxib	8	8	12	12	12
Nulido	9	7	27	107	n/a
Percocet	10	9	8	9	9
Terocin	11	10	7	10	8
Meloxicam	12	11	6	8	10
Duloxetine HCL	13	13	10	11	11
Oxycodone HCL	14	12	11	6	6
Oxycodone HCL-					
Acetaminophen	15	14	9	7	7
Ondansetron HCL	16	16	16	n/a	n/a
Metaxalone	17	19	18	20	24
Baclofen	18	17	15	16	19
Botox	19	25	24	49	56
Belbuca	20	23	39	64	111
Tizanidine HCL	21	20	20	21	23
Morphine Sulfate	22	21	21	15	16
Hydrocodone Bitartrate-					
Acetaminophen	23	18	19	19	20
Nucynta	24	29	41	24	28
Tramadol HCL	25	22	17	18	18
Lidoderm	26	24	23	27	45
Diclofenac Epolamine	27	27	36	n/a	n/a
Topiramate	28	26	25	25	31
Lyrica	29	30	4	1	4
Nucynta ER	30	31	30	22	22

Source: PA Medical Data Call Service Year 2021

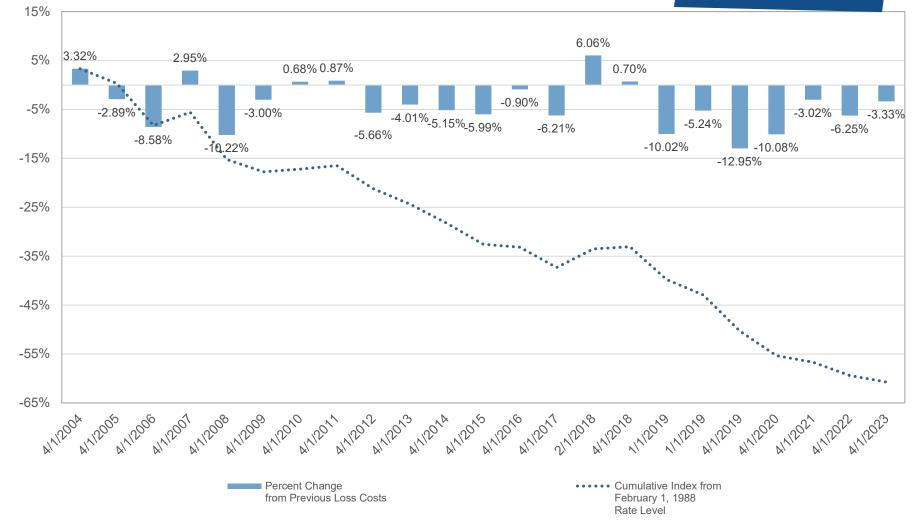
Components of 2022 Indication



History of Loss Cost Changes

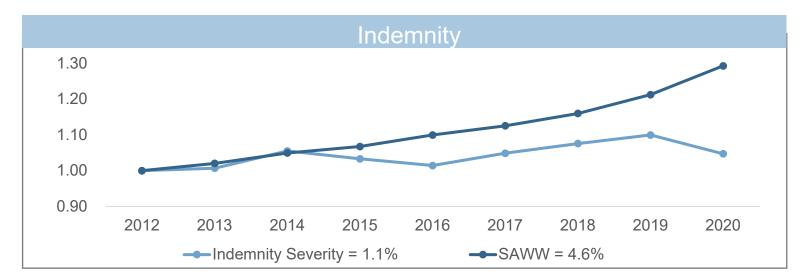
Loss Cost Levels have decreased 60.8% since 4/1/2004.

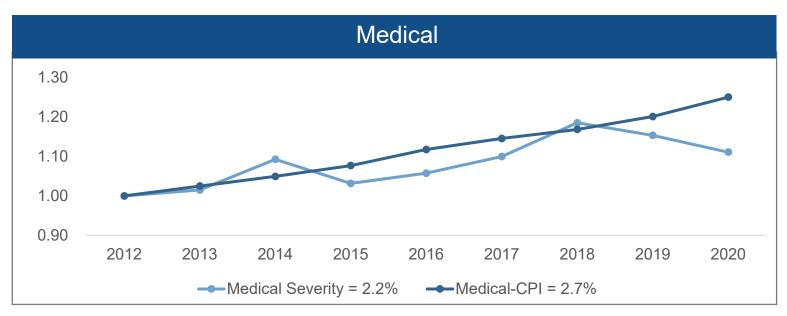
 $\mathbf{\hat{n}}$



Source: PA Loss Cost Filings: 2004-2023

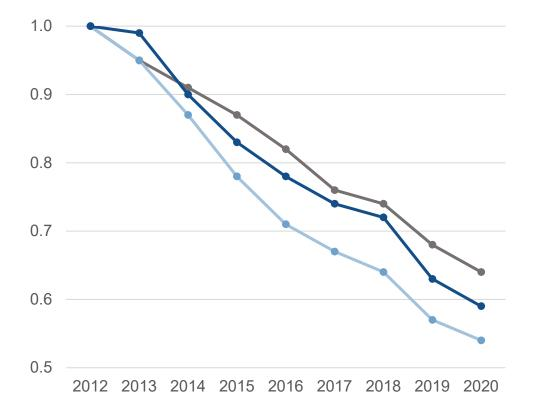
Trends in Average Cost





Source: PA 2023 Loss Cost Filing

Frequency Trend

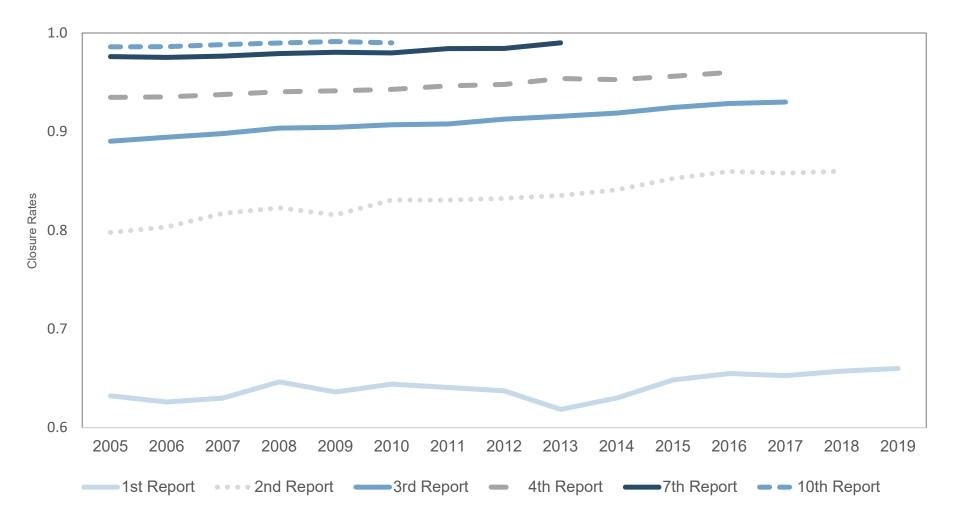


Frequency trend for all industries is -6.2%. This continues the downward long-term frequency trend that has been observed for more than 20 years.

Manufacturing	-5.0%
Contracting	-7.7%
Other Industries	-5.9%

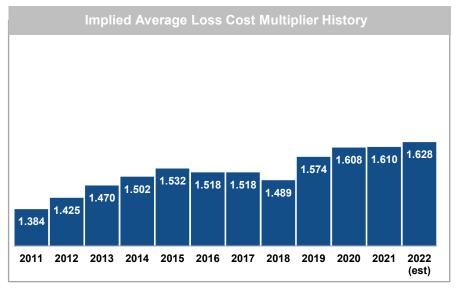
Source: PA 2023 Loss Cost Filing, Unit Data

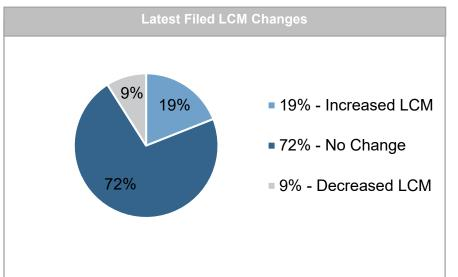
Claim closure rates continue to rise across all reporting levels except 10th report.

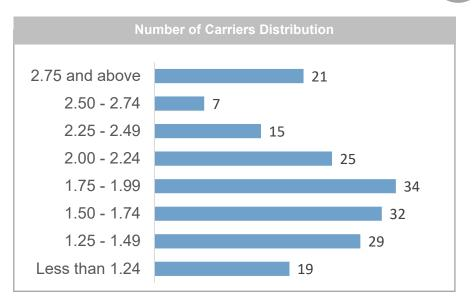


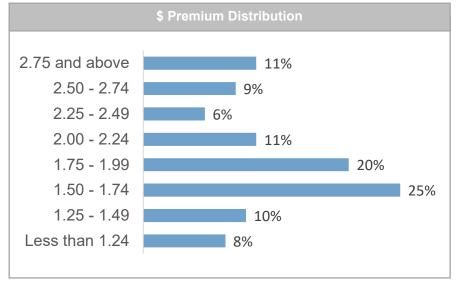
Source: PA 2023 Loss Cost Filing, Unit Data

Insurance Carrier Pricing









Source: PA Market Profile Reports

PCRB Trusted • Essential • Objective

The PCRB is the licensed rating organization for workers compensation business other than Coal Mine Coverages, in the Commonwealth of Pennsylvania, and has served in that role since 1915. The PCRB is a non-profit, private corporation supported by members comprised of all insurers licensed to underwrite workers compensation insurance in Pennsylvania, including the State Workers' Insurance Fund (SWIF). The PCRB makes annual rating value filings with the Pennsylvania Insurance Department and, subject to review and approval by the Department of Insurance, the PCRB maintains uniform classification and experience rating plans as well as rules and parameters associated with various other mandatory and optional pricing programs. For more information about the PCRB contact us at:

Pennsylvania Compensation Rating Bureau 30 S. 17th Street, Suite 1500 Philadelphia, PA 19103 (215) 568-2371 www.pcrb.com